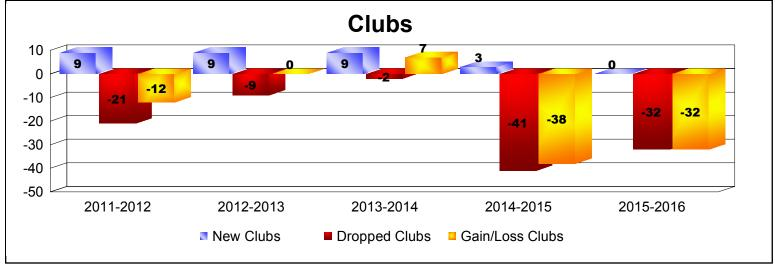
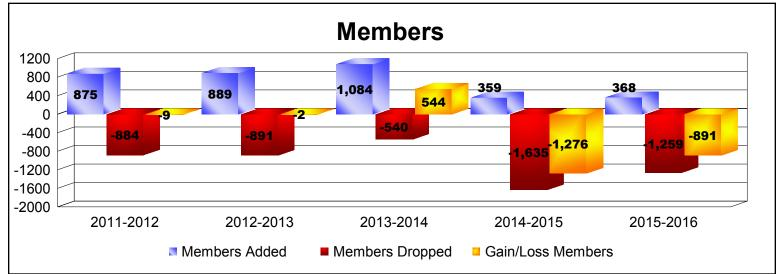
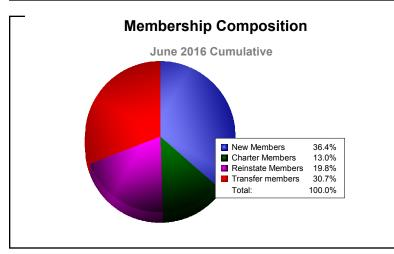
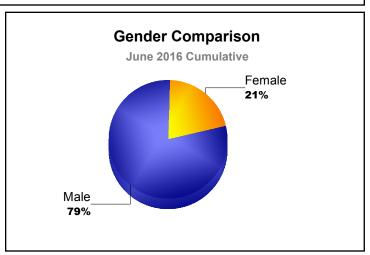
District 321A3 As of June 2016 Cumulative

Year	New Clubs	Dropped Clubs	Gain/ Loss Clubs	New Members	Charter Members	Reinstate Members	Transfer Members	Total Member Added	Total Members Dropped	Gain/ Loss Members
2011-2012	9	-21	-12	428	190	243	14	875	-884	-9
2012-2013	9	-9	0	396	193	273	27	889	-891	-2
2013-2014	9	-2	7	672	289	96	27	1084	-540	544
2014-2015	3	-41	-38	201	77	66	15	359	-1635	-1276
2015-2016	0	-32	-32	134	48	73	113	368	-1259	-891
Average	6	-21	-15	366	159	150	39	715	-1042	-327









MBR0065 Page 1 of 1 9/15/2016 10:43:24AM